**EVERLIGHT** EVERLIGHT ELECTRONICS CO.,LTD.

# **Technical Data Sheet**

# **Infrared Remote-control Receiver Module**

### Features

- Photo detector and preamplifier in one package
- Internal filter for PCM frequency
- Improved inner shielding against electrical field disturbance
- TTL and CMOS compatibility
- Low power consumption
- Improved immunity against ambient light
- Suitable burst length  $\geq 10$  cycles/burst
- Pb free
- BiCMOS manufacture IC ; ESD HBM>4000V ; MM>250V
- The product itself will remain within RoHS compliant version.

### Descriptions

The IRM-3638TF4 is miniaturized receivers for infrared remote control systems. PIN diode and preamplifier are assembled on lead frame, the epoxy package is designed as IR filter. The demodulated output signal can directly be decoded by a microprocessor. IRM-3638TF4 is the standard IR remote control receiver series, supporting all major transmission codes.

### Applications

- Light detecting portion of remote control
- AV instruments such as Audio, TV, VCR, CD, MD, etc.
- Home appliances such as Air-conditioner, Fan, etc.
- The other equipments with wireless remote control.
- CATV set top boxes
- Multi-media Equipment

PART	MATERIAL	COLOR
Chip	Silicon	Black
Compound	Ероху	Black

Everlight Electronics Co., Ltd. Device No : SZDMO-036-057 http://www.everlight.com Prepared date : 16-Nov-2006 Rev 1 Page: 1 of 10 Prepared by : Penghuayan



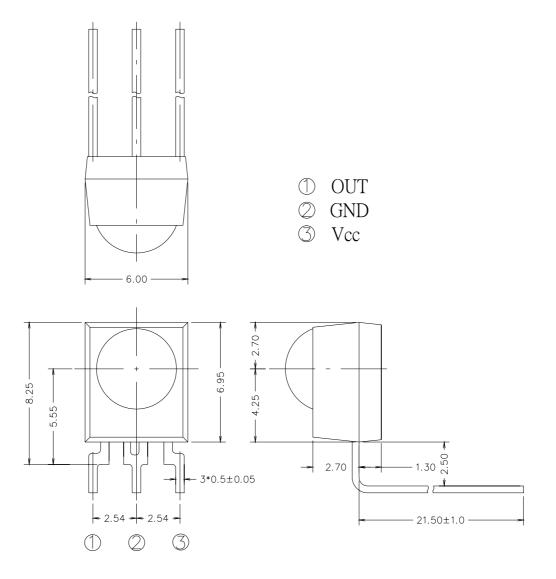
**IRM-3638TF4** 



# EVERLIGHT ELECTRONICS CO.,LTD.

# **IRM-3638TF4**

# **Package Dimensions**



Unit:mm

**Notes:** 1.All dimensions are in millimeters. 2.Tolerances unless dimensions ±0.3mm.

Everlight Electronics Co., Ltd. Device No : SZDMO-036-057 http://www.everlight.com Prepared date : 16-Nov-2006 Rev 1 Page: 2 of 10 Prepared by : Penghuayan

### Absolute Maximum Ratings (Ta=25℃)

Parameter	Symbol	Rating	Unit	Notice
Supply Voltage	Vcc	0~6	V	
Operating Temperature	Topr	-25 ~ +80	°C	
Storage Temperature	Tstg	-40 ~ +85	°C	
Soldering Temperature	Tsol	260	°C	4mm from mold body less than 10 seconds

# **Recommended Operating Condition**

### Supply Voltage Rating: Vcc 2.7V to 5.5V Electro-Optical Characteristics (Ta=25°C, and Vcc=3.0V)

Parameter	Symbol	MIN.	TYP.	MAX.	Unit	Condition	
Consumption Current	Icc		0.8	1.0	mA	No signal input	
B.P.F Center Frequency	Fo		38		KHz		
Peak Wavelength	λp		940		nm		
Reception Distance	L <sub>0</sub>	14			100		
	L <sub>45</sub>	6			m		
Half Angle(Horizontal)	$\Theta_h$		45		deg	At the ray axis *1	
Half Angle(Vertical)	$\Theta_{\rm v}$		45		deg	eg	
High Level Pulse Width	$T_{\rm H}$	400		800	$\mu$ s	At the ray axis	
Low Level Pulse Width	$T_{\rm L}$	400		800	$\mu$ s	*2	
High Level Output Voltage	$V_{\rm H}$	2.7			V		
Low Level Output Voltage	VL			0.25	V		

### Notes:

\*1:The ray receiving surface at a vertex and relation to the ray axis in the range of  $\theta = 0^{\circ}$  and  $\theta = 45^{\circ}$ . \*2:A range from 30cm to the arrival distance. Average value of 50 pulses.

http://www.everlight.com Prepared date : 16-Nov-2006

### **Test Method** :

EVERLIGHT

The specified electro-optical characteristics is satisfied under the following Conditions at the controllable distance.

#### ①Measurement place

A place that is nothing of extreme light reflected in the room.

#### ©External light

Project the light of ordinary white fluorescent lamps which are not high

Frequency lamps and must be less then 10 Lux at the module surface.

 $(Ee \leq 10Lux)$ 

③Standard transmitter

A transmitter whose output is so adjusted as to **Vo=400mVp-p** and the output Wave form shown in Fig.-1.According to the measurement method shown in Fig.-2 the standard transmitter is specified.

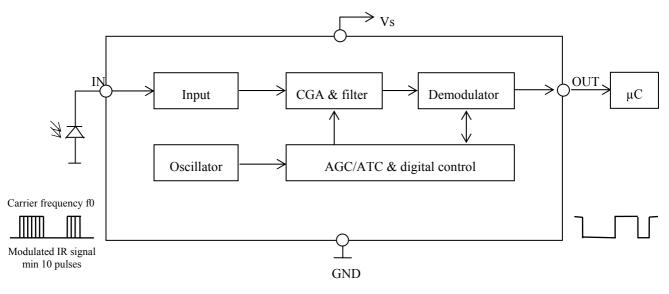
However , the infrared photodiode to be used for the transmitter should be  $\lambda p=940 \text{nm}, \Delta \lambda=50 \text{nm}$ . Also, photodiode is used of PD438B(Vr=5V).

(Standard light / Light source temperature 2856°K).

Measuring system

According to the measuring system shown in Fig.-3

# Block Diagram :

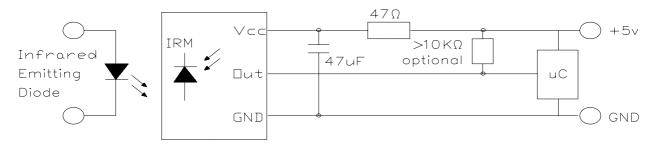


http://www.everlight.com Prepared date : 16-Nov-2006



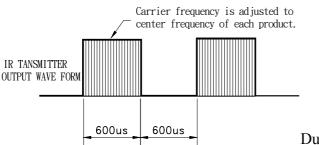
# <u>IRM-3638TF4</u>

### **Application Circuit** :



RC Filter should be connected closely between Vcc pin and GND pin.

### Fig.-1 Transmitter Wave Form



 $^{10k}\Omega$ 

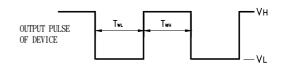
10uF

0scilloscope

+5.0± 0.1V

Vout

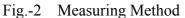
D.U.T output Pulse

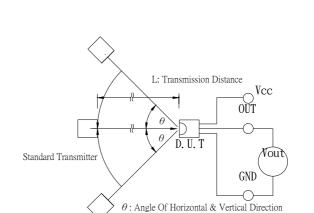


Measuring System

Duty=0.5

Fig.-3





.-2 Measuring Method

 $^{100\mathrm{k}}\Omega$ 

Everlight Electronics Co., Ltd. Device No : SZDMO-036-057

Standard Transmitter

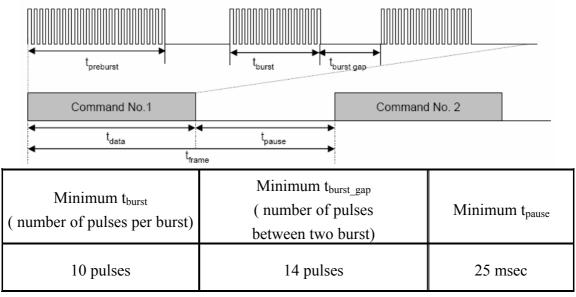
http://www.everlight.com Prepared date : 16-Nov-2006 Rev 1Page: 5 of 10Prepared by : Penghuayan



### The Notice of Application:

Transmission of remote control signal consist of four parts: Encode Part, IR Transmitter Source, IRM device, Decode Part

- 1. When IRM-3638TF4 code select frequency, it need to well understand the center system of encode part.
- 2. Strong or weak light of IR Transmitter can affect distance of transmission.
- 3. When using IRM-3638TF4 device, it requires the composition of code pattern to reach the demand as follows:



4. It needs to ensure the translation range of decode part if it is applied to the pulse-width range.

If the above items hardly assure of its application, it'll cause NG(no good) message from the edge of signal.

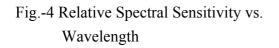
### **IRM-3638TF4** Code Property:

Data format		Data format	
NEC	0	Sony 12 Bit	0
RC5 Philips	0	Sony 15 Bit	Х
RC6_Philips	0	Sony 20 Bit	Х
RCA Thomson	Х	Matsushita	0
Toshiba	0	Mitsubishi	0
Sharp	0	Zenith	0
JVC	О	High data rate (4000 bit/s)	Х

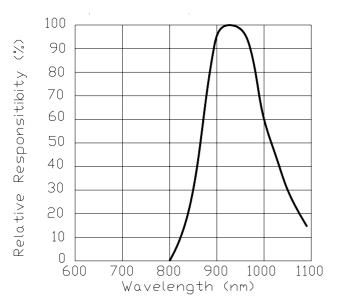
Everlight Electronics Co., Ltd. Device No : SZDMO-036-057 http://www.everlight.com Prepared date : 16-Nov-2006 Rev 1 Page: 6 of 10 Prepared by : Penghuayan EVERLIGHT ELECTRONICS CO., LTD.

# **IRM-3638TF4**

# **Typical Electro-Optical Characteristics Curves**



**EVERLIGHT** 



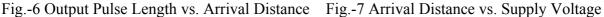
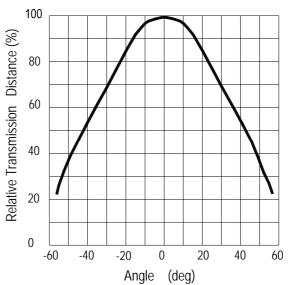
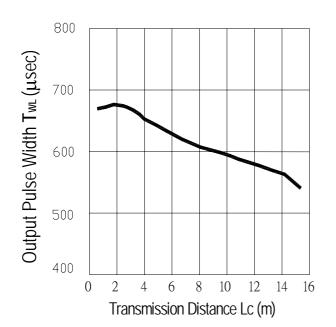
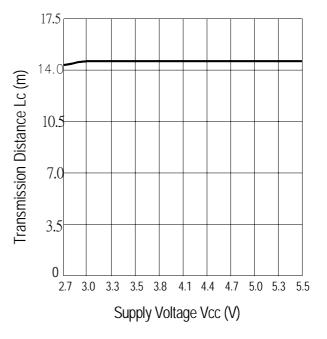


Fig.-5 Relative Transmission Distance vs. Direction







Everlight Electronics Co., Ltd. Device No: SZDMO-036-057

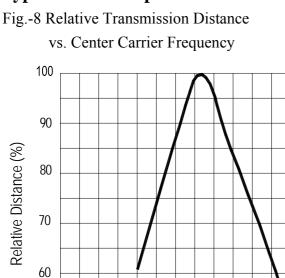
http://www.everlight.com Prepared date : 16-Nov-2006

Page: 7 of 10 Rev 1 Prepared by : Penghuayan

EVERLIGHT ELECTRONICS CO.,LTD.

# **IRM-3638TF4**

### **Typical Electro-Optical Characteristics Curves**



**EVERLIGHT** 

50

20

25

30

35

Carrier Frequency (KHz)

40

45

50

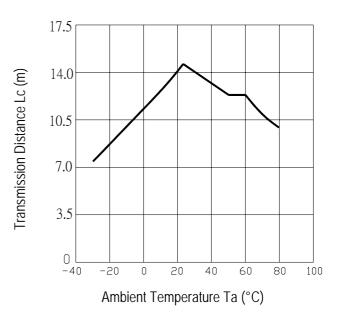


Fig.-9 Arrival Distance vs. Ambient Temperature

Everlight Electronics Co., Ltd. Device No : SZDMO-036-057 http://www.everlight.com Prepared date : 16-Nov-2006 Rev 1 Page: 8 of 10 Prepared by : Penghuayan



# **Reliability Test Item And Condition**

The reliability of products shall be satisfied with items listed below. Confidence level : 90%

LTPD: 10%

Test Items	Test Conditions	Failure Judgement Criteria	Samples(n) Defective(c)
Temperature cycle	1 cycle $-40^{\circ}C \iff +100^{\circ}C$ (15min)(5min)(15min) 300 cycle test		n=22,c=0
High temperature test	Temp: +100°C Vcc:6V 1000hrs	$L_0 \leq L \times 0.8$ $L_{45} \leq L \times 0.8$	n=22,c=0
Low temperature storage	Temp: -40℃ 1000hrs	L: Lower	n=22,c=0
High temperature High humidity	Ta: 85°C,RH:85% 1000hrs	specification limit	n=22,c=0
Solder heat	Temp: 260±5°C 10sec 4mm From the bottom of the package.		n=22,c=0

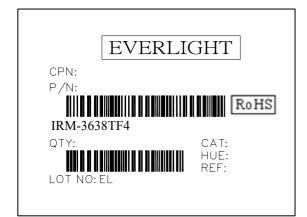


# <u>IRM-3638TF4</u>

### **Packing Quantity Specification**

- 1. 1500 PCS/1Box
- 2. 10 Boxes/1Carton

### Label Form Specification



CPN: Customer's Production Number P/N : Production Number QTY: Packing Quantity CAT: Ranks HUE: None REF: Reference LOT No: Lot Number MADE IN TAIWAN: Production Place

### Notes

- 1. Above specification may be changed without notice. EVERLIGHT will reserve authority on material change for above specification.
- 2. When using this product, please observe the absolute maximum ratings and the instructions for using outlined in these specification sheets. EVERLIGHT assumes no responsibility for any damage resulting from use of the product which does not comply with the absolute maximum ratings and the instructions included in these specification sheets.
- 3. These specification sheets include materials protected under copyright of EVERLIGHT corporation. Please don't reproduce or cause anyone to reproduce them without EVERLIGHT's consent.

EVERLIGHT ELECTRONICS CO., LTD. Office: No 25, Lane 76, Sec 3, Chung Yang Rd, Tucheng, Taipei 236, Taiwan, R.O.C *Tel:* 886-2-2267-2000, 2267-9936 *Fax:* 886-2267-6244, 2267-6189, 2267-6306 *http:\\www.everlight.com* 

Everlight Electronics Co., Ltd. Device No : SZDMO-036-057 http://www.everlight.com Prepared date : 16-Nov-2006 Rev 1 Page: 10 of 10 Prepared by : Penghuayan