

Technical Data Sheet 0805 Package Phototransistor

Features

- Fast response time
- High photo sensitivity
- Small junction capacitance
- Pb free
- The product itself will remain within RoHS compliant version.



Descriptions

• PT17-21C/L41/TR8 is a phototransistor in miniature SMD package which is molded in a water clear with flat top view lens. The device is Spectrally matched to visible and infrared emitting diode.

Applications

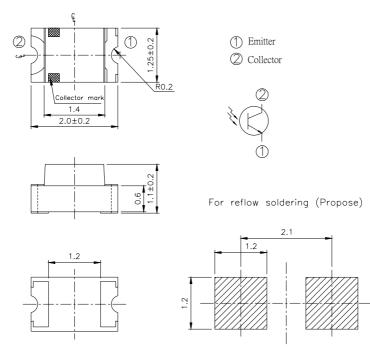
- Miniature switch
- Counters and sorter
- Position sensor
- Infrared applied system
- Encoder

Device Selection Guide

LED Part No.	Chip	Lens Color	
LED Fait No.	Material	Lelis Coloi	
РТ	Silicon	Water clear	



Package Dimensions



Notes: 1.All dimensions are in millimeters 2.Tolerances unless dimensions ±0.1mm

Absolute Maximum Ratings (Ta=25°C)

Parameter	Symbol	Rating	Units
Collector-Emitter Voltage	V _{CEO}	30	V
Emitter-Collector-Voltage	V _{ECO}	5	V
Collector Current	I _C	20	mA
Operating Temperature	T _{opr}	-25 ~ +85	°C
Storage Temperature	T _{stg}	-40 ~ +85	°C
Soldering Temperature	T_{sol}	260	°C
Power Dissipation at(or below)	Pc	75	mW
25°C Free Air Temperature			

Notes: *1:Soldering time \leq 5 seconds.



Electro-Optical Characteristics (Ta=25°C)

Parameter	Symbol	Condition	Min	Тур	Max	Unit
Rang Of Spectral Bandwidth	λ 0.5		400		1100	nm
Wavelength Of Peak Sensitivity	λр			940		nm
Collector-Emitter Breakdown Voltage	$\mathrm{BV}_{\mathrm{CEO}}$	$I_C=100 \ \mu A$ Ee=0mW/cm ²	30			V
Emitter-Collector Breakdown Voltage	BV _{ECO}	$I_E=100 \ \mu A$ Ee=0mW/cm ²	5			V
Collector-Emitter Saturation Voltage	V _{CE(sat)}	I _C =2mA Ee=1m W/cm ²			0.4	V
Collector Dark Current	I _{CEO}	V _{CE} =20V Ee=0mW/cm ²			100	nA
On State Collector Current	I _{C(ON)}	$V_{CE}=5V$ Ee=1mW /cm ²	0.3	1.0		mA
Rise Time	t _r	V _{CE} =5V		15		
Fall Time	t _f	$I_{C}=1mA$ $R_{L}=1000\Omega$		15		μ S



Typical Electro-Optical Characteristics Curves

Fig.1Collector Power Dissipation vs.

Ambient Temperature

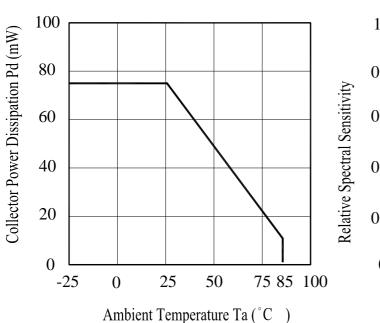
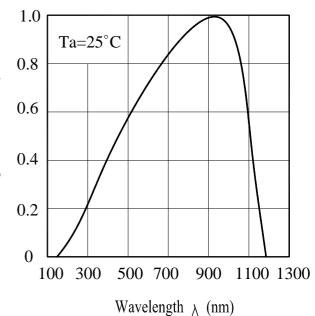

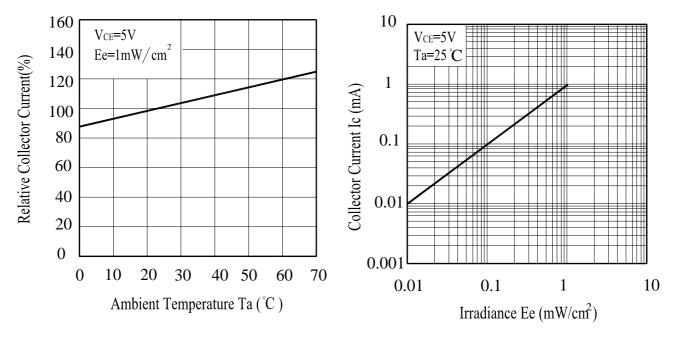




Fig.2 Spectral Sensitivity



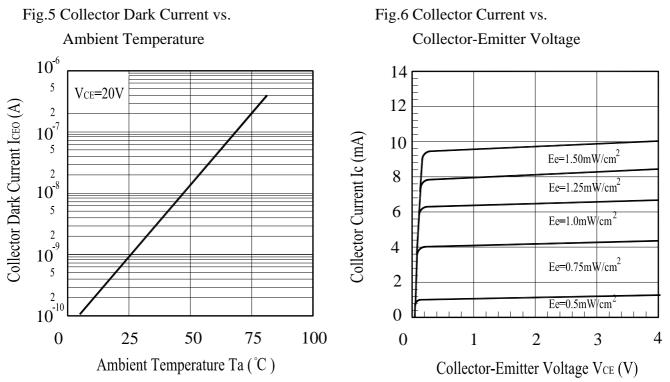




Everlight Electronics Co., Ltd. Device No : DTT-017-043 http://www.everlight.com Prepared date : 07-20-2005 Rev 2 Page: 4 of 10 Prepared by : Jaine Tsai



Typical Electro-Optical Characteristics Curves



Rev 2Page: 5 of 10Prepared by : Jaine Tsai

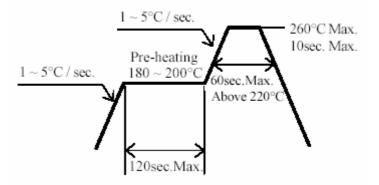


Precautions For Use

1. Over-current-proof

Customer must apply resistors for protection, otherwise slight voltage shift will cause big current change (Burn out will happen).

- 2. Storage
 - 2.1 Do not open moisture proof bag before the products are ready to use.
 - 2.2 Before opening the package, the LEDs should be kept at 30° C or less and 90% RH or less.
 - 2.3 The LEDs should be used within a year.
 - 2.4 After opening the package, the LEDs should be kept at 30° C or less and 70%RH or less.
 - 2.5 The LEDs should be used within 168 hours (7 days) after opening the package.
 - 2.6 If the moisture absorbent material (silica gel) has faded away or the LEDs have exceeded the storage time, baking treatment should be performed using the following conditions.
 Baking treatment : 60±5°C for 24 hours.
- 3. Soldering Condition
- 3.1 Pb-free solder temperature profile



- 3.2 Reflow soldering should not be done more than two times.
- 3.3 When soldering, do not put stress on the LEDs during heating.
- 3.4 After soldering, do not warp the circuit board.

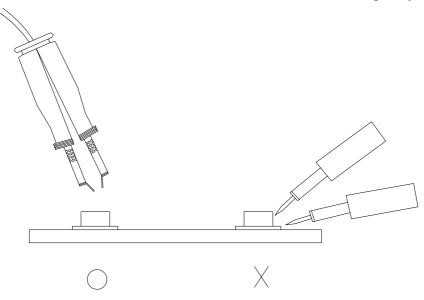


4.Soldering Iron

Each terminal is to go to the tip of soldering iron temperature less than 280° C for 3 seconds within once in less than the soldering iron capacity 25W. Leave two seconds and more intervals, and do soldering of each terminal. Be careful because the damage of the product is often started at the time of the hand solder.

5.Repairing

Repair should not be done after the LEDs have been soldered. When repairing is unavoidable, a double-head soldering iron should be used (as below figure). It should be confirmed beforehand whether the characteristics of the LEDs will or will not be damaged by repairing.





Reliability Test Item And Condition

The reliability of products shall be satisfied with items listed below.

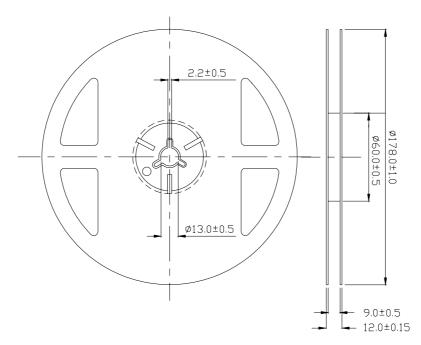
Confidence level : 90%

LTPD: 10%

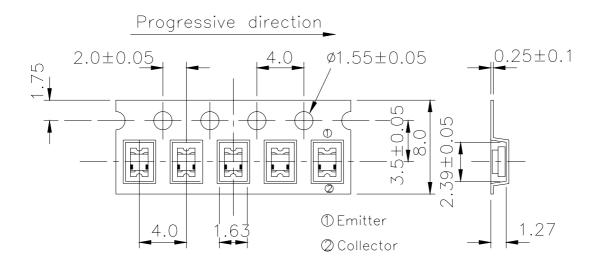
NO.	Item	Test Conditions	Test Hours/	Sample	Failure	Ac/Re
			Cycles	Sizes	Judgement	
					Criteria	
1	REFLOW Soldering	TEMP. : $260^{\circ}C\pm 5^{\circ}C$	6Mins	22pcs		0/1
		5secs				
2	Temperature Cycle	$H:+100^{\circ}C$ 15mins	50Cycles	22pcs	$I_{C(ON)} \leq L \times 0.8$	0/1
		5mins				
		$L:-40^{\circ}C$ 15mins			L: Lower	
3	Thermal Shock	$H:+100^{\circ}C \blacktriangle 5mins$	50Cycles	22pcs	Specification	0/1
		▼ 10secs			Limit	
		$L:-10^{\circ}C$ 5mins				
4	High Temperature	TEMP. ∶ +100°C	1000hrs	22pcs		0/1
	Storage					
5	Low Temperature	TEMP . ∶ -40°C	1000hrs	22pcs		0/1
	Storage					
6	DC Operating Life	V _{CE} =5V	1000hrs	22pcs		0/1
7	High Temperature/	85℃ / 85% R.H	1000hrs	22pcs		0/1
	High Humidity					



Package Dimensions



Taping Dimensions



Unit:mm

Everlight Electronics Co., Ltd. Device No : DTT-017-043 http://www.everlight.com Prepared date : 07-20-2005 Rev 2Page: 9 of 10Prepared by : Jaine Tsai



Packing Quantity Specification

 $1.3000 Pcs/1 Volume \ , \ 1 Volume/1 Bag$

2.10Boxes/1Carton

Label Form Specification



CPN: Customer's Production Number P/N : Production Number QTY: Packing Quantity CAT: Ranks HUE: Peak Wavelength REF: Reference LOT No: Lot Number MADE IN TAIWAN: Production Place

Notes

- 1. Above specification may be changed without notice. EVERLIGHT will reserve authority on material change for above specification.
- 2. When using this product, please observe the absolute maximum ratings and the instructions for using outlined in these specification sheets. EVERLIGHT assumes no responsibility for any damage resulting from use of the product which does not comply with the absolute maximum ratings and the instructions included in these specification sheets.
- 3. These specification sheets include materials protected under copyright of EVERLIGHT corporation. Please don't reproduce or cause anyone to reproduce them without EVERLIGHT's consent.

EVERLIGHT ELECTRONICS CO., LTD. Office: No 25, Lane 76, Sec 3, Chung Yang Rd, Tucheng, Taipei 236, Taiwan, R.O.C *Tel:* 886-2-2267-2000, 2267-9936 *Fax:* 886-2267-6244, 2267-6189, 2267-6306 *http:*\\www.everlight.com

Everlight Electronics Co., Ltd. Device No : DTT-017-043 http://www.everlight.com Prepared date : 07-20-2005 Rev 2Page: 10 of 10Prepared by : Jaine Tsai