

## **Technical Data Sheet**

## 0.35mm Height Chip LED with Full Color

## 19-337/R6GHBHC-A01/2T

#### **Features**

- Package in 8mm tape on 7" diameter reel.
- Compatible with automatic placement equipment.
- Compatible with infrared and vapor phase reflow solder process.
- Full-color type.
- Pb-free
- The product itself will remain within RoHS compliant version.

### **Descriptions**

- The 19-337 SMD LED is much smaller than lead frame type components, thus enable smaller board size, higher packing density, reduced storage space and finally smaller equipment to be obtained.
- Besides, lightweight makes them ideal for miniature applications. etc.

### **Applications**

- Backlighting in dashboard and switch.
- Telecommunication: indicator and backlighting in telephone and fax.
- Flat backlight for LCD, switch and symbol.
- General use.

#### **Device Selection Guide**

Everlight Electronics Co., Ltd.

|      | I a Galaci |                      |             |  |  |
|------|------------|----------------------|-------------|--|--|
| Type | Material   | <b>Emitted Color</b> | Lens Color  |  |  |
| R6   | AlInGaN    | Brilliant Red        |             |  |  |
| GH   | InGaN      | Brilliant Green      | Water Clear |  |  |
| ВН   | InGaN      | Blue                 |             |  |  |



Device No.: DSE-937-007

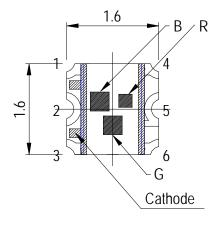
http://www.everlight.com

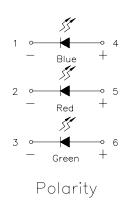
Prepared date: 06-Apr-2006 Prepared by :Alex Chen

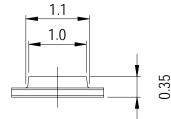
Rev. 2

Page: 1 of 12

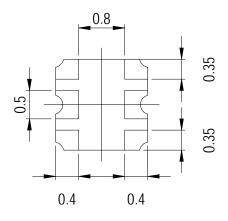
## **Package Outline Dimensions**

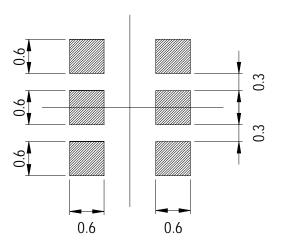






For reflow soldering (propose)





**Note:** The tolerances unless mentioned is  $\pm 0.1$ mm, Unit = mm

Everlight Electronics Co., Ltd. http://www.everlight.com Rev. 2 Page: 2 of 12



# Absolute Maximum Ratings (Ta=25 $^{\circ}$ C)

| Parameter                    | Symbol | Rating                                | Unit                   |  |
|------------------------------|--------|---------------------------------------|------------------------|--|
| Reverse Voltage              | $V_R$  | 5                                     | V                      |  |
|                              | IF     | R6:25                                 |                        |  |
| Forward Current              |        | GH:25                                 | mA                     |  |
|                              |        | BH:25                                 |                        |  |
| Operating Temperature        | Topr   | -40 ~ +85                             | $^{\circ}\mathbb{C}$   |  |
| Storage Temperature          | Tstg   | -40 ~ +90                             | $^{\circ}\!\mathbb{C}$ |  |
|                              | ESD    | R6:2000                               |                        |  |
| Electrostatic Discharge(HBM) |        | GH:150                                | V                      |  |
| _                            |        | BH:150                                |                        |  |
|                              |        | R6:60                                 |                        |  |
| Power Dissipation            | Pd     | GH:110                                | mW                     |  |
|                              |        | BH:110                                |                        |  |
|                              |        | R6:60                                 |                        |  |
| Peak Forward Current         | Ifp    | GH:100                                | mA                     |  |
| (Duty 1/10 @1KHz)            |        | BH:100                                |                        |  |
|                              |        | Reflow Soldering : 260 °C for 10 sec. |                        |  |
| Soldering Temperature        | Tsol   | Hand Soldering : 350 °C for 3 sec.    |                        |  |

Everlight Electronics Co., Ltd. http://www.everlight.com Rev. 2 Page: 3 of 12



## **Electro-Optical Characteristics** (Ta=25 $^{\circ}$ C)

| Parameter                    | Symbol  |    | Min. | Тур. | Max. | Unit    | Condition          |
|------------------------------|---------|----|------|------|------|---------|--------------------|
|                              |         | R6 | 72   | 100  |      |         |                    |
| Luminous Intensity           | Iv      | GH | 112  | 180  |      | mcd     |                    |
|                              |         | ВН | 28.5 | 50   |      |         | _                  |
| Viewing Angle                | 2 0 1/2 |    |      | 120  |      | deg     |                    |
|                              |         | R6 |      | 632  |      |         |                    |
| Peak Wavelength              | λρ      | GH |      | 518  |      | nm      |                    |
|                              |         | ВН |      | 468  |      |         |                    |
|                              |         | R6 |      | 624  |      |         |                    |
| Dominant Wavelength          | λd      | GH |      | 525  |      | nm      | IF=20mA            |
|                              |         | ВН |      | 470  |      |         |                    |
|                              |         | R6 |      | 20   |      |         |                    |
| Spectrum Radiation Bandwidth | Δλ      | GH |      | 35   |      | nm      |                    |
|                              |         | ВН |      | 35   |      |         |                    |
|                              |         | R6 |      | 2.0  | 2.4  |         |                    |
| Forward Voltage              | VF      | GH |      | 3.3  | 3.9  | V       |                    |
|                              |         | ВН |      | 3.3  | 3.9  |         |                    |
|                              |         | R6 |      |      | 10   |         |                    |
| Reverse Current              | IR      | GH |      |      | 50   | $\mu$ A | V <sub>R</sub> =5V |
|                              |         | ВН |      |      | 50   |         |                    |

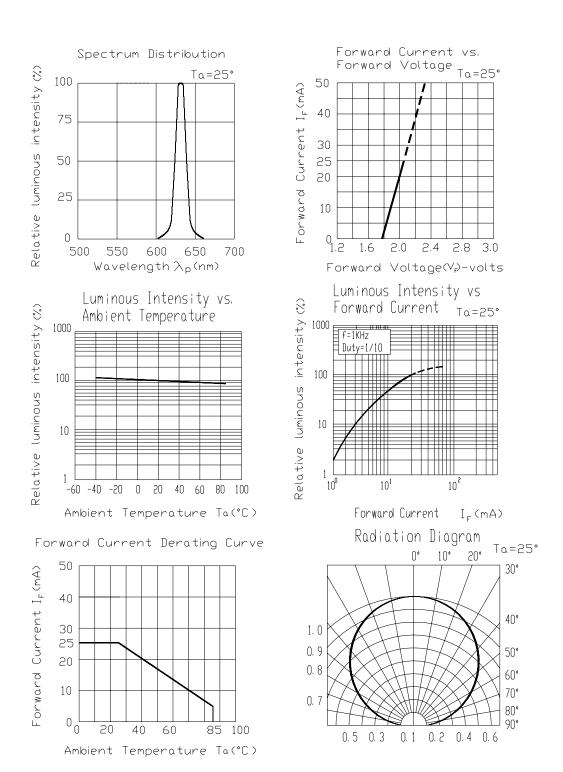
#### **Notes:**

- 1.Tolerance of Luminous Intensity ±10%
- 2.Tolerance of Dominant Wavelength ±1nm
- 3.Tolerance of Forward Voltage ±0.1V

Everlight Electronics Co., Ltd. http://www.everlight.com Rev. 2 Page: 4 of 12

## **Typical Electro-Optical Characteristics Curves**

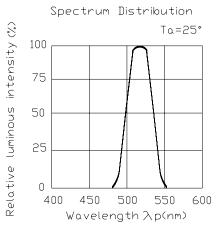
**R6** 

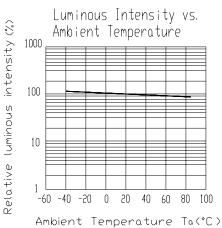


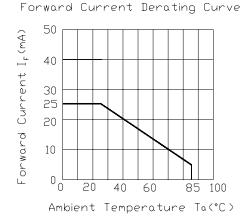
Everlight Electronics Co., Ltd. http://www.everlight.com Rev. 2 Page: 5 of 12

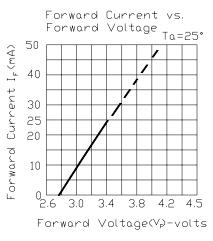
## **Typical Electro-Optical Characteristics Curves**

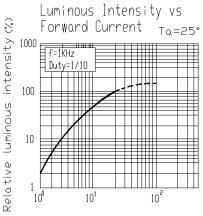
## GH

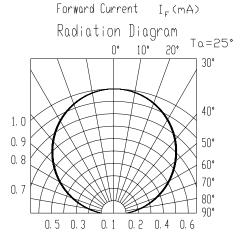






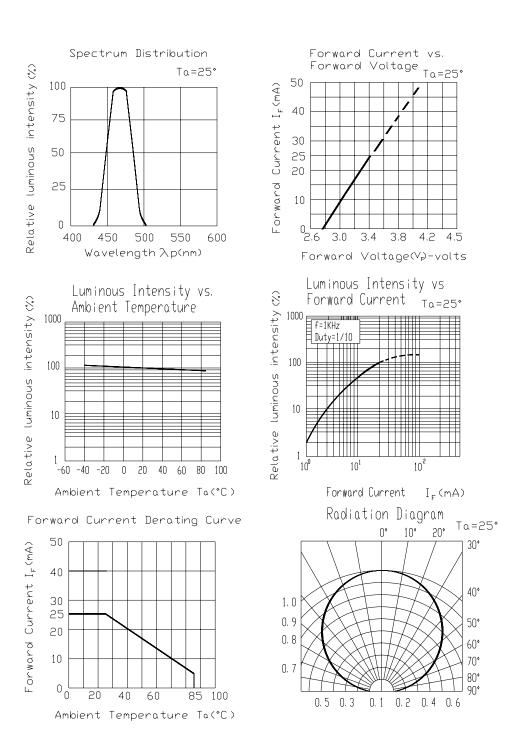






## **Typical Electro-Optical Characteristics Curves**

### BH



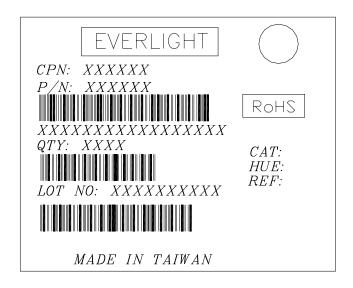
Everlight Electronics Co., Ltd. http://www.everlight.com Rev. 2 Page: 7 of 12

### Label explanation

**CAT: Luminous Intensity Rank** 

**HUE: Dom. Wavelength Rank** 

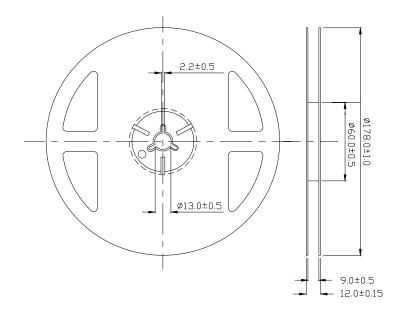
**REF: Forward Voltage Rank** 



Prepared by :Alex Chen

#### **Reel Dimensions**

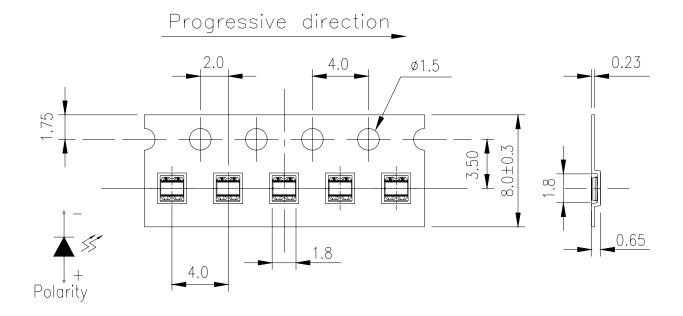
Device No.: DSE-937-007



**Note:** The tolerances unless mentioned is  $\pm 0.1$ mm, Unit = mm

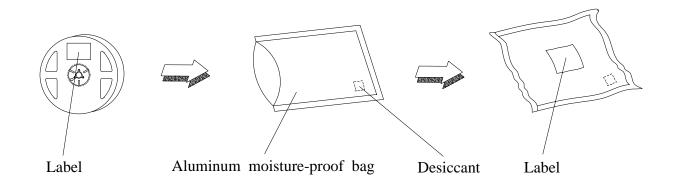
Everlight Electronics Co., Ltd. Rev. 2 Page: 8 of 12 http://www.everlight.com Prepared date: 06-Apr-2006

## Carrier Tape Dimensions: Loaded quantity 2000 PCS per reel



**Note:** The tolerances unless mentioned is  $\pm 0.1$ mm, Unit = mm

## **Moisture Resistant Packaging**



Everlight Electronics Co., Ltd.

Device No. : DSE-937-007

http://www.everlight.com

Prepared date: 06-Apr-2006

Rev. 2

Page: 9 of 12

Prepared by :Alex Chen

## **Reliability Test Items And Conditions**

The reliability of products shall be satisfied with items listed below.

Confidence level: 90%

LTPD: 10%

| No. | Items                               | Test Condition  | Test<br>Hours/Cycles | Sample<br>Size | Ac/Re |
|-----|-------------------------------------|---|----------------------|----------------|-------|
| 1   | Reflow Soldering                    | Temp. : 260°C±5°C<br>Min. 5sec.   | 6 Min.               | 22 PCS.        | 0/1   |
| 2   | Temperature Cycle                   | $H: +100^{\circ}\mathbb{C}$ 15min<br>$\int 5 \text{ min}$<br>$L: -40^{\circ}\mathbb{C}$ 15min | 300 Cycles           | 22 PCS.        | 0/1   |
| 3   | Thermal Shock                       | $H: +100^{\circ}\mathbb{C}$ 5min<br>$\int 10 \sec$<br>$L: -10^{\circ}\mathbb{C}$ 5min         | 300 Cycles           | 22 PCS.        | 0/1   |
| 4   | High Temperature<br>Storage         | Temp. : 100°C   | 1000 Hrs.            | 22 PCS.        | 0/1   |
| 5   | Low Temperature<br>Storage          | Temp. : -40°ℂ   | 1000 Hrs.            | 22 PCS.        | 0/1   |
| 6   | DC Operating Life                   | $I_F = 20 \text{ mA}$   | 1000 Hrs.            | 22 PCS.        | 0/1   |
| 7   | High Temperature /<br>High Humidity | 85°C / 85%RH  | 1000 Hrs.            | 22 PCS.        | 0/1   |

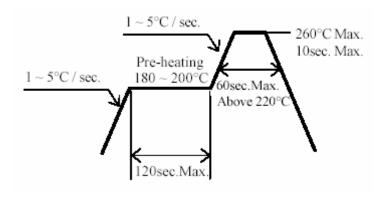
Everlight Electronics Co., Ltd. http://www.everlight.com Rev. 2 Page: 10 of 12

#### **Precautions For Use**

1. Over-current-proof

Customer must apply resistors for protection, otherwise slight voltage shift will cause big current change ( Burn out will happen ).

- 2. Storage
  - 2.1 Do not open moisture proof bag before the products are ready to use.
  - 2.2 Before opening the package: The LEDs should be kept at  $30^{\circ}$ C or less and 90% RH or less.
  - 2.3 After opening the package: The LED's floor life is 1 year under 30 deg C or less and 60% RH or less. If unused LEDs remain, it should be stored in moisture proof packages.
  - 2.4 If the moisture absorbent material (silica gel) has faded away or the LEDs have exceeded the storage time, baking treatment should be performed using the following conditions. Baking treatment:  $60\pm5^{\circ}$ C for 24 hours.
- 3. Soldering Condition
- 3.1 Pb-free solder temperature profile



- 3.2 Reflow soldering should not be done more than two times.
- 3.3 When soldering, do not put stress on the LEDs during heating.
- 3.4 After soldering, do not warp the circuit board.

Everlight Electronics Co., Ltd. http://www.everlight.com Rev. 2 Page: 11 of 12

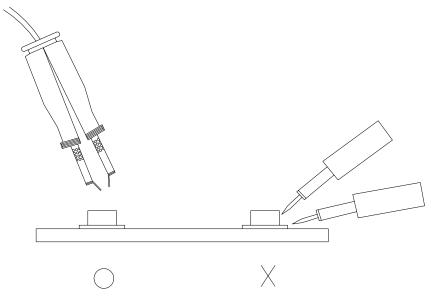


#### 4.Soldering Iron

Each terminal is to go to the tip of soldering iron temperature less than  $350^{\circ}$ C for 3 seconds within once in less than the soldering iron capacity 25W. Leave two seconds and more intervals, and do soldering of each terminal. Be careful because the damage of the product is often started at the time of the hand solder.

### 5.Repairing

Repair should not be done after the LEDs have been soldered. When repairing is unavoidable, a double-head soldering iron should be used (as below figure). It should be confirmed beforehand whether the characteristics of the LEDs will or will not be damaged by repairing.



EVERLIGHT ELECTRONICS CO., LTD.

Office: No 25, Lane 76, Sec 3, Chung Yang Rd, Tucheng, Taipei 236, Taiwan, R.O.C Tel: 886-2-2267-2000, 2267-9936

Fax: 886-2267-6244, 2267-6189, 2267-6306

http://www.everlight.com

Everlight Electronics Co., Ltd. http://www.everlight.com Rev. 2 Page: 12 of 12